A Comparative Study on the Performance of the Top DBMS Systems

Youssef Bassil

LACSC – Lebanese Association for Computational Sciences Registered under No. 957, 2011, Beirut, Lebanon

Abstract

Database management systems are today's most reliable mean to organize data into collections that can be searched and updated. However, many DBMS systems are available on the market each having their pros and cons in terms of reliability, usability, security, and performance. This paper presents a comparative study on the performance of the top DBMS systems. They are mainly MS SQL Server 2008, Oracle 11g, IBM DB2, MySQL 5.5, and MS Access 2010. The testing is aimed at executing different SQL queries with different level of complexities over the different five DBMSs under test. This would pave the way to build a head-to-head comparative evaluation that shows the average execution time, memory usage, and CPU utilization of each DBMS after completion of the test.

Keywords

DBMS, Performance Study, SQL Server, MySQL, Oracle, DB2, Access

1. Introduction

DBMS short for database management system plays a major role in most real-world projects that require storing, retrieving, and querying digital data. For instance, dynamic websites, accounting information systems, payroll systems, stock management systems all rely on internal databases as a container to store and manage their data [1]. Many software development firms are today developing and producing DBMS systems that cost between zero dollars in case of free and open-source DBMSs, and thousands of dollars in case of proprietary DBMSs. In particular, each DBMS is characterized by a set of diverse functional and non-functional features and specs each having their advantages and disadvantages. One of which is performance which determines how fast a DBMS can process and execute queries. This paper presents a comparative study from a performance perspective between five different DBMSs available today on the market. They are namely MS SQL Server 2008 [2], Oracle 11g [3], IBM DB2 [4], MySQL 5.5 [5], and MS Access 2010 [6]. For this reason, several SQL queries with different level of complexities were crafted and tested against all these well-known DBMSs. Additionally, a performance benchmark was used to measure the execution time of every executed SQL query, in addition to CPU utilization, memory usage, virtual memory usage, and threads count. In due course, a head-to-head comparison was drawn, which exhibits the differences in performance between the different DBMSs under test.

2. Background

This section discusses the history, versions, and features of the different DBMSs under test. They are respectively MS SQL Server 2008, Oracle 11g, IBM DB2, MySQL 5.5, and MS Access 2010.

2.1. MS SQL Server 2008

Microsoft SQL Server is a relational database management system (RDBMS) produced by Microsoft. Its primary query language is Transact-SQL, an implementation of the ANSI/ISO standard Structured Query Language (SQL) used by both Microsoft and Sybase. Microsoft SQL Server supports atomic, consistent, isolated, and durable transactions. It includes support for database mirroring and clustering. An SQL server cluster is a collection of identically configured servers, which help distribute the workload among multiple servers. SQL server also supports data partitioning for distributed databases, in addition to database mirroring which allows the creation of mirrors of database contents, along with transaction logs, on another instance of SQL Server, based on certain predefined triggers [7].

2.2. Oracle 11g

Oracle Database (commonly referred to as Oracle RDBMS or simply as Oracle), is a relational database management system (RDBMS) released by Oracle Corporation, and it comprises at least one instance of the application, along with data storage. An instance comprises a set of operating system processes and memory structures that interact with the storage. In addition to storage, the database consists of online redo logs which hold the transactional history. Processes can in turn archive the online redo logs into archive logs, which provide the basis for data recovery and for some forms of data replication. The Oracle RDBMS stores data logically in the form of table-spaces and physically in the form of data files. At the physical level, data files comprise one or more data blocks, where the block size can vary between data files. Oracle features data dictionary, indexes, and clusters. Versions Subsequent to 10g, introduced grid computing capabilities in which an instance application can use CPU resources from another node in the grid [8].

2.3. IBM DB2

DB2 is one of IBM's lines of relational database management system which runs on Unix, Windows, or Linux server machines. DB2 can be administered from either a command-line or a GUI interface. The command-line interface requires more knowledge of the product but can be more easily scripted and automated. The GUI is a multi-platform Java client that contains a variety of wizards suitable for novice users. DB2 supports both SQL and XQuery. DB2 has native implementation of XML data storage, where XML data is stored as XML for faster access using XQuery. DB2 also supports integration into the Eclipse and Visual Studio .NET integrated development environments. An important feature of DB2 DBMS is the error processing in which SQL communications area structure is used within the DB2 program to return error information to the application program after every API call for an SQL statement [9].

2.4. MySQL 5.5

MySQL is a free, open-source, multithreaded, and multi-user SQL database management system which has more than 10 million installations. The basic program runs as a server providing multi-user access to a number of databases. MySQL includes a broad subset of ANSI SQL 99, as well as extensions, cross-platform support, stored procedures, triggers, cursors, updatable views, and X/Open XA distributed transaction processing support. Moreover, it supports two phase commit engine, independent storage engines, SSL support, query caching, replication with one master per slave, many slaves per master, embedded database library, and ACID compliance using the InnoDB cluster engines [10].

2.5. MS Access 2010

Microsoft Office Access, previously known as Microsoft Access, is a relational database management system from Microsoft which combines the relational Microsoft Jet Database Engine with a graphical user interface and software development tools. It is a member of the 2010 Microsoft Office system. One of the benefits of Access from a programmer's perspective is its relative compatibility with SQL queries. Unlike a complete RDBMS, the Jet Engine lacks database triggers and stored procedures. Notwithstanding, it provides a special syntax that allows creating queries with parameters, in a way that looks like creating stored procedures, but these procedures are limited to one statement per procedure. Microsoft Access does allow forms to contain code that is triggered as changes are made to the underlying table, and it is common to use pass-through queries and other techniques in Access to run stored procedures in RDBMSs that support these. MS Access is used by small businesses, within departments of large corporations, and by hobby programmers to create ad hoc customized desktop systems for handling the creation and manipulation of data. Some professional application developers use Access for rapid application development, especially for the creation of prototypes and standalone applications that serve as tools for on-the-road salesmen [11].

3. Testing and Evaluation

3.1. DBMSs under Test

There are typically five DBMSs under test, four of which are client/server DBMSs, suitable for building medium and large scale databases, and one standalone DBMS suitable for creating small scale ad-hoc databases. They are respectively MS SQL Server 2008, Oracle 11g, IBM DB2, MySQL 5.5, and MS Access 2010. MS Access is the only non-client/server DBMS.

3.2. Testing Platform

The testing is carried out on a Dual-Processor, Intel Xeon E5649, 6x2 Cores, processor, clocked at 2.53GHz with 32GB of random access memory (RAM) and 2TB of secondary storage capacity. The operating system is MS Windows Server 2008, 64-bit.

3.3. Tester

The tester is a computer application developed using C#.NET under the .NET Framework 4.0. It performs two tasks: The first is to automatically populate the database tables with 1,000,000 rows prior to test execution. The second is to execute the actual SQL queries. Figure 1 shows the main GUI interface of the tester.

Tester 🔀
Connect
Select Your Query
Execute
Time : Oms

Figure 1 – Tester Interface

3.4. Benchmarking

The tester implements a built-in timer to measure the execution time in milliseconds, from the start of the execution of a particular SQL query until it finishes up. Concerning memory consumption and utilization, the MS Windows Task Manager (WTM) tool is used which is already shipped with all versions of MS Windows operating systems [12]. Figure 2 shows the interface of the WTM tool



Figure 2 – WTM Main Interface

3.5. Database Design

Essentially, the database to be tested over all the different DBMSs comprises fifteen distinct relations or tables associated together by means of relationships. It is a relational model database implemented under the different five DBMSs under test. The database fits a business retail system. It includes a front end system for creating invoices, receipts, and purchase orders and a back end system to manage the items stock. Figure 3 depicts the logical design of the database under test.

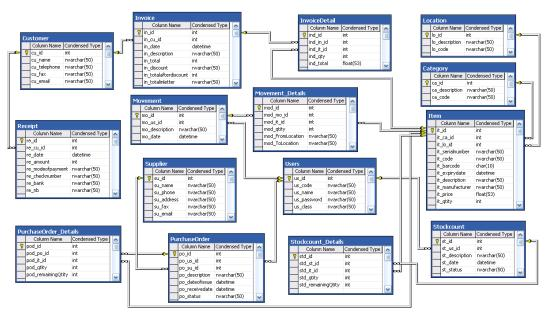


Figure 3 - Logical Design of the Database

4. The Testing Process

Different SQL queries were executed over the different five DBMSs under test. In fact, these queries have different level of complexity; they range from simple type to very complex type. It is worth noting that all five databases are populated with dummy 1,000,000 records of data prior to starting the testing process.

Query #1

This is a *very simple* query whose task is to retrieve rows without any conditions or joins:

SELECT * FROM Item;

	Execution Time	CPU Utilization	Memory Utilization	Virtual Memory Utilization	Threads Used
SQL Server	18 ms	+3%	+ 3MB	+ 1MB	+ 2
Oracle	23 ms	+4%	+ 7MB	+ 1MB	+ 6
IBM DB2	18 ms	+3%	+ 11MB	+ 1MB	+ 2
MySQL	19 ms	+3%	+ 3MB	+ 1MB	+ 2
Ms Access	21 ms	+2%	+ 2MB	+ 1MB	+ 1

Query #2

This query employs the use of *sophisticated conditions* conjoined with logical operators:

SELECT * FROM Invoice

WHERE Invoice.in_id > 50 AND Invoice.in_date > 1/1/2006 AND Invoice.in_date < 1/1/2007 AND Invoice.in_description LIKE '%ohp%' AND Invoice.in_totalinletter LIKE '%USD' AND Invoice.in_total = Invoice.in_totalafterdiscount AND Invoice.in_total <> 100 OR NOT Invoice.in_uid >= 5 AND Invoice.in_id BETWEEN 1 AND 10000 OR Invoice.in_id > 49+1 AND Invoice.in_total+33 <> 5 AND Invoice.in_total = - Invoice.in_totalafterdiscount * 2;

	Execution Time	CPU Utilization	Memory Utilization	Virtual Memory Utilization	Threads Used
SQL Server	124 ms	+9%	+ 3MB	+ 1MB	+ 2
Oracle	125 ms	+14%	+ 7MB	+ 1MB	+ 6
IBM DB2	125 ms	+12%	+ 11MB	+ 1MB	+ 2
MySQL	126 ms	+12%	+ 3MB	+ 1MB	+ 2
Ms Access	170 ms	+6%	+ 2MB	+ 1MB	+ 1

Query #3

This query is used to test *the join* operation between different tables:

SELECT Customer.cu_id , Invoice.in_id , InvoiceDetail.ind_qty , Item.it_serialnumber , Movement.mo_description , Movement_Details.mo_it_id , Users.us_id , Users.us_code , PurchaseOrder.po_description , Supplier.su_name FROM Customer , Invoice , InvoiceDetail , Item , Movement , Movement_Details , Users , PurchaseOrder , Supplier

WHERE Supplier.su_name = "Mike" AND Customer.cu_id = Invoice.in_cu_id AND InvoiceDetail.ind_in_id = Invoice.in_id AND InvoiceDetail.ind_it_id = Item.it_id AND Movement_Details.mod_mo_id = Movement.mo_id AND Movement.mo_us_id = Users.us_id AND PurchaseOrder.po_us_id = Users.us_id AND PurchaseOrder.po_su_id ;

	Execution Time	CPU Utilization	Memory Utilization	Virtual Memory Utilization	Threads Used
SQL Server	123 ms	+3%	+ 33MB	+ 3MB	+ 2
Oracle	122 ms	+4%	+ 37MB	+ 4MB	+ 6
IBM DB2	123 ms	+3%	+ 43MB	+ 5MB	+ 2
MySQL	126 ms	+3%	+ 27MB	+ 3MB	+ 2
Ms Access	231 ms	+3%	+ 26MB	+ 3MB	+ 1

Query #4

This query is used to test *the sorting* operation for each DBMS:

SELECT Customer.cu_id , Customer.cu_name , Customer.cu_telephone , Customer.cu_fax , Customer.cu_email FROM Customer ORDER BY Customer.cu_id , Customer.cu_name DESC , Customer.cu_telephone DESC, Customer.cu_fax , Customer.cu_email DESC ;

	Execution	CPU	Memory	Virtual Memory	Threads
	Time	Utilization	Utilization	Utilization	Used
SQL Server	429 ms	+29%	+ 3MB	+ 1MB	+ 2
Oracle	431 ms	+41%	+ 7MB	+ 1MB	+ 6
IBM DB2	423 ms	+38%	+ 11MB	+ 1MB	+ 2
MySQL	428 ms	+18%	+ 3MB	+ 1MB	+ 2
Ms Access	440 ms	+17%	+ 2MB	+ 1MB	+ 1

Query #5

The purpose of this query is to test *computational capabilities* of the DBMSs by executing different *arithmetic functions*:

SELECT SUM(Invoice.in_total) , AVG(Invoice.in_totalafterdiscount) , MAX(Invoice.in_total) , COUNT(Customer.cu_id) , SUM(InvoiceDetail.ind_qty) FROM Customer , Invoice , InvoiceDetail WHERE Customer.cu_id = Invoice.in_cu_id AND Invoice.in_id = InvoiceDetail.ind_in_id GROUP BY Invoice.in_id ;

	Execution Time	CPU Utilization	Memory Utilization	Virtual Memory Utilization	Threads Used
SQL Server	777 ms	+54%	+ 13MB	+ 1MB	+ 2
Oracle	801 ms	+70%	+ 16MB	+ 2MB	+ 6
IBM DB2	650 ms	+55%	+ 21MB	+ 2MB	+ 2
MySQL	732 ms	+35%	+ 13MB	+ 1MB	+ 2
Ms Access	1234 ms	+33%	+ 10MB	+ 1MB	+ 1

Query #6

This query adds to the previous query conditions after the HAVING clause:

SELECT SUM(Invoice.in_total) , AVG(Invoice.in_totalafterdiscount) , MAX(Invoice.in_total) , COUNT(Customer.cu_id) , SUM(InvoiceDetail.ind_qty) FROM Customer , Invoice , InvoiceDetail WHERE Customer.cu_id = Invoice.in_cu_id AND Invoice.in_id = InvoiceDetail.ind_in_id GROUP BY Invoice.in_id HAVING COUNT(Invoice.in_id)>0 AND SUM(Invoice.in_total) = AVG(Invoice,in_totalafterdiscount) ;

	Execution Time	CPU Utilization	Memory Utilization	Virtual Memory Utilization	Threads Used
SQL Server	2304 ms	+60%	+ 13MB	+ 1MB	+ 2
Oracle	2700 ms	+77%	+ 16MB	+ 2MB	+ 6
IBM DB2	2001 ms	+61%	+ 21MB	+ 2MB	+ 2
MySQL	2732 ms	+46%	+ 13MB	+ 1MB	+ 2
Ms Access	3001 ms	+41%	+ 10MB	+ 1MB	+ 1

Query #7

This query tests the capabilities of each DBMS when inner *nested SELECTs* is used:

SELECT Customer.cu_name FROM Customer WHERE Customer.cu_name = (SELECT Users.us_name FROM Users WHERE Users.us_class = "administrator") AND Customer.cu_fax = (SELECT Supplier.su_fax FROM Supplier WHERE Supplier.su_phone = "123456") AND Customer.cu_email = (SELECT Supplier.su_email FROM Supplier.su_email FROM Supplier.su_address LIKE "%h%");

	Execution	CPU	Memory	Virtual Memory	Threads
	Time	Utilization	Utilization	Utilization	Used
SQL Server	292 ms	+3%	+ 17MB	+ 2MB	+ 2
Oracle	290 ms	+4%	+ 24MB	+ 2MB	+ 6
IBM DB2	650 ms	+3%	+ 27MB	+ 3MB	+ 2
MySQL	340 ms	+3%	+ 19MB	+ 2MB	+ 2
Ms Access	698 ms	+2%	+ 15MB	+ 1MB	+ 1

Query #8

Now comes the ultimate test which will *combine* all previous queries into a single atomic SQL query:

SELECT Customer.cu_id Invoice.in_id InvoiceDetail.ind_qty Item.it serialnumber Movement_Details.mo_it_id Movement.mo_description Users.us_id Users.us_code , , , PurchaseOrder.po_description, Supplier.su_name, SUM(Invoice.in_total), AVG(Invoice.in_totalafterdiscount) , MAX(Invoice.in_total), COUNT(Customer.cu_id), SUM(InvoiceDetail.ind_qty) FROM Customer, Invoice, InvoiceDetail, Item, Movement, Movement_Details, Users, PurchaseOrder, Supplier WHERE Invoice.in_id > 50 AND Invoice.in_date > 1/1/2006 AND Invoice.in_date < 1/1/2007 AND Invoice.in_description LIKE '%ohp%' AND Invoice.in_totalinletter LIKE '%USD' AND Invoice.in_total = Invoice.in_totalafterdiscount AND Invoice.in_total <> 100 OR NOT Invoice.in_cu_id >=5 AND Invoice.in_id BETWEEN 1 AND 10000 OR Invoice.in id > 49+1 AND Customer.cu name = (SELECT Users.us name FROM Users WHERE Users.us class = "administrator") AND Customer.cu fax = (SELECT Supplier.su fax FROM Supplier WHERE Supplier.su phone = "123456") AND Customer.cu id = Invoice.in cu id AND InvoiceDetail.ind in id = Invoice.in id AND InvoiceDetail.ind_it_id = Item.it_id AND Movement_Details.mod_mo_id = Movement.mo_id AND Movement.mo_us_id = Users.us_id AND PurchaseOrder.po_us_id =Users.us_id AND PurchaseOrder.po_us_id = Users.us_id AND PurchaseOrder.po_su_id AND Supplier.su_id ; ORDER BY Customer.cu_id , Customer.cu_name DESC , Invoice.in_id DESC, Users.us_name , Invoice.in_description DESC ; GROUP BY Customer.cu_id , Invoice.in_id , InvoiceDetail.ind_qty , Item.it_serialnumber , Movement.mo_description , Movement_Details.mo_it_id , Users.us_id , Users.us_code PurchaseOrder.po_description HAVING COUNT(Invoice.in_id)>0 , Supplier.su_name AND SUM(Invoice.in_total) = AVG(Invoice,in_totalafterdiscount);

	Execution	CPU	Memory	Virtual Memory	Threads
	Time	Utilization	Utilization	Utilization	Used
SQL Server	6790 ms	+99%	+ 41MB	+ 3MB	+ 2
Oracle	8100 ms	+100%	+ 51MB	+4MB	+ 6
IBM DB2	6071 ms	+99%	+ 59MB	+ 5MB	+ 2
MySQL	7520 ms	+99%	+ 38MB	+ 3MB	+ 2
Ms Access	12678 ms	+99%	+ 31MB	+ 3MB	+ 1

Query #9

This query tests the capabilities of the DBMSs under test to execute *UPDATE* statements with complicated conditions:

UPDATE Item SET Item.it_price = Item.it_price * 0.1 AND Item.it_qtity = 10 AND Item.it_description = "TV" WHERE Item.it_id > 10 AND Item.it_expirydate > 1/1/2007 AND Item.it_expirydate < 1/1/2008 AND Item.it_manufacturer = "Philips" OR Item.it_manufacturer = "Sharp" OR Item.it_manufacturer = "Toshiba";

	Execution Time	CPU Utilization	Memory Utilization	Virtual Memory Utilization	Threads Used
SQL Server	45 ms	+7%	+ 3MB	+ 1MB	+ 2
Oracle	21 ms	+11%	+ 7MB	+ 1MB	+ 6
IBM DB2	102 ms	+8%	+ 11MB	+ 1MB	+ 2
MySQL	52 ms	+8%	+ 3MB	+ 1MB	+ 2
Ms Access	201 ms	+7%	+ 2MB	+ 1MB	+ 1

Query #10

This final query executes a *DELETE* query over the selected DBMSs:

DELETE FROM Invoice WHERE Invoice.in_date > 1/1/2006 AND Invoice.in_date < 1/1/2007 AND Invoice.in_description LIKE '% vtt%' AND Invoice.in_totalinletter LIKE '% USD' AND Invoice.in_total = Invoice.in_totalafterdiscount AND Invoice.in_totalafterdiscount <> 33.1 OR NOT Invoice.in_cu_id >= 5 AND Invoice.in_id BETWEEN 1 AND 10000 OR Invoice.in_id < 71/2 AND Invoice.in_total+33 <> 5 AND Invoice.in_total = Invoice.in_totalafterdiscount - 112;

	Execution	CPU	Memory	Virtual Memory	Threads
	Time	Utilization	Utilization	Utilization	Used
SQL Server	111 ms	+7%	+ 3MB	+ 1MB	+ 2
Oracle	140 ms	+11%	+ 7MB	+ 1MB	+ 6
IBM DB2	160 ms	+8%	+ 11MB	+ 1MB	+ 2
MySQL	148 ms	+8%	+ 3MB	+ 1MB	+ 2
Ms Access	182 ms	+7%	+ 2MB	+ 1MB	+ 1

5. Results & Conclusions

The results of the testing are represented using graphical charts and statistical histograms. Obviously, there is no ultimate winner. The charts clearly show that IBM DB2 is the fastest DBMS, however MS Access has lower CPU utilization than other DBMSs and IBM DB2 is the most DBMS that consumes primary memory. Figure 4 represents the average execution time, Figure 5 represents the average CPU utilization, and Figure 6 represents the average memory utilization.

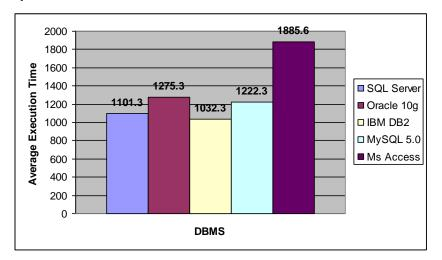
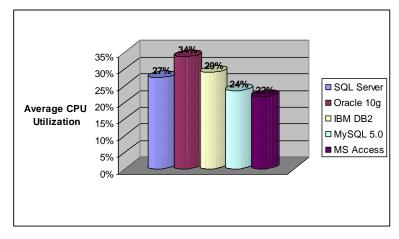
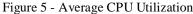


Figure 4 - Average Execution Time





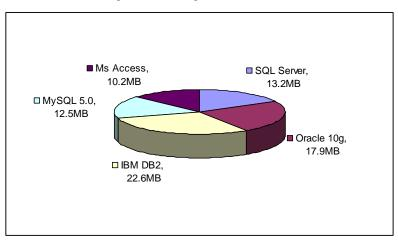


Figure 6 - Average Memory Usage

Acknowledgment

This research was funded by the Lebanese Association for Computational Sciences (LACSC), Beirut, Lebanon, under the "Evaluation & Performance Research Project – EPRP2012".

References

- [1] Jeffrey A. Hoffer, Mary Prescott, Heikki Topi, Modern Database Management, 9th ed, Prentice Hall, 2008.
- [2] MS SQL Server 2008, http://www.microsoft.com/sqlserver/en/us/default.aspx
- [3] Oracle Database 11g Release 2, http://www.oracle.com/technetwork/database/enterprise-edition/overview/index.html
- [4] IBM DB2 Database, http://www-01.ibm.com/software/data/db2/
- [5] MySQL Database 5.5, http://www.mysql.com/products/enterprise/database/
- [6] Microsoft Access Home Page, http://office.microsoft.com/en-us/access/default.aspx
- [7] Ray Rankins, Paul T. Bertucci, Chris Gallelli, Alex T. Silverstein, Microsoft SQL Server 2008 R2 Unleashed, Sams, 1st ed, 2010.
- [8] Kevin Loney, Oracle Database 11g The Complete Reference, McGraw-Hill Osborne Media, 1th ed., 2008.
- [9] Paul Zikopoulos, George Baklarz, Leon Katsnelson, Leon Katsnelson, IBM DB2 9 New Features, McGraw-Hill Osborne Media; 1th ed., 2007.
- [10] Michael Kofler, The Definitive Guide to MySQL 5, Apress, 3rd ed, 2005.
- [11] Jeff Conrad, John Viescas, Microsoft Access 2010 Inside Out, Microsoft Press, 2010.
- [12] Mark Russinovich, David A. Solomon, Alex Ionescu, Windows Internals: Including Windows Server 2008 and Windows Vista, 5th Edition, Microsoft Press, 2009.



Appendix A

This appendix lists the different DDL queries that were used to build and implement the relational database along with its relationships and constraints.

DROP DATABASE IF EXISTS `uniDB`; CREATE DATABASE ` uniDB ` /* !40100 DEFAULT CHARACTER SET latin1 */; USE `uniDB `; CREATE TABLE `category` (`ca_id` int(11) NOT NULL auto_increment, `ca_description` varchar(50) default NULL, `ca_code` varchar(50) default NULL, PRIMARY KEY (`ca_id`)) ENGINE=InnoDB DEFAULT CHARSET=latin1; CREATE TABLE `customer` (`cu_id` int(11) NOT NULL auto_increment, `cu_name` varchar(50) default NULL, `cu_telephone` varchar(50) default NULL, `cu_fax` varchar(50) default NULL, `cu_email` varchar(50) default NULL, PRIMARY KEY (`cu_id`)) ENGINE=InnoDB DEFAULT CHARSET=latin1; CREATE TABLE `invoice` (`in id` int(11) NOT NULL auto increment, `in_cu_id` int(11) default NULL, `in_date` datetime default NULL, `in_description` char(50) default NULL, `in_total` int(11) default NULL, `in_discount` char(50) default NULL, `in_totalafterdiscount` int(11) default NULL, PRIMARY KEY (`in_id`), KEY `in_cu_id` (`in_cu_id`)) ENGINE=InnoDB DEFAULT CHARSET=latin1 ROW_FORMAT=FIXED; CREATE TABLE `invoicedetail` (`ind_id` int(11) NOT NULL auto_increment, `ind_in_id` int(11) default NULL, `ind_it_id` int(11) default NULL, `ind_qty` int(11) default NULL, `ind_total` float(53,10) default NULL, PRIMARY KEY (`ind_id`), KEY `ind_in_id` (`ind_in_id`), KEY`ind_it_id` (`ind_it_id`)) ENGINE=InnoDB DEFAULT CHARSET=latin1; CREATE TABLE `item` (`it_id` int(11) NOT NULL auto_increment, `it_ca_id` int(11) default NULL, `it_lo_id` int(11) default NULL, `it serialnumber` char(50) default NULL, `it_code` char(50) default NULL, `it_barcode` char(10) default NULL, `it_expirydate` datetime default NULL, `it_description` char(50) default NULL, `it_manufacturer` char(50) default NULL, `it_price` float(53,10) default NULL, `it gtity` int(11) default NULL, PRIMARY KEY (`it_id`), KEY `it_ca_id` (`it_ca_id`), KEY `it_lo_id` (`it_lo_id`)) ENGINE=InnoDB DEFAULT CHARSET=latin1 ROW_FORMAT=FIXED;

CREATE TABLE `location` (

`lo_id` int(11) NOT NULL auto_increment, `lo_description` varchar(50) default NULL, `lo_code` varchar(50) default NULL, PRIMARY KEY (`lo id`)) ENGINE=InnoDB DEFAULT CHARSET=latin1; CREATE TABLE `movement` (`mo_id` int(11) NOT NULL auto_increment, `mo_us_id` int(11) default NULL, `mo_description` char(50) default NULL, `mo_date` datetime default NULL, PRIMARY KEY (`mo_id`), KEY `mo_us_id` (`mo_us_id`)) ENGINE=InnoDB DEFAULT CHARSET=latin1 ROW_FORMAT=FIXED; CREATE TABLE `movement_details` (`mod_id` int(11) NOT NULL auto_increment, `mod_mo_id` int(11) default NULL, `mod_it_id` int(11) default NULL, `mod_qtity` int(11) default NULL, `mod_fromlocation` char(50) default NULL, `mod_tolocation` char(50) default NULL, PRIMARY KEY (`mod_id`), KEY `mod_it_id` (`mod_it_id`), KEY `mod_mo_id` (`mod_mo_id`)) ENGINE=InnoDB DEFAULT CHARSET=latin1 ROW_FORMAT=FIXED; CREATE TABLE `purchaseorder` (`po_id` int(11) NOT NULL auto_increment, `po_us_id` int(11) default NULL. po_su_id` int(11) default NULL, po_description` char(50) default NULL, po_dateofissue` datetime default NULL, po_recievedate` datetime default NULL, po_status` char(50) default NULL, PRIMARY KEY (`po_id`), KEY `po_us_id` (`po_us_id`), KEY `po_su_id` (`po_su_id`)) ENGINE=InnoDB DEFAULT CHARSET=latin1 ROW_FORMAT=FIXED; CREATE TABLE `purchaseorder_details` (`pod_id` int(11) NOT NULL auto_increment, pod_po_id` int(11) default NULL, `pod_it_id` int(11) default NULL, pod_qtity` int(11) default NULL, pod_remainingqtity` int(11) default NULL, PRIMARY KEY (`pod_id`), KEY `pod_po_id` (`pod_po_id`), KEY `pod_it_id` (`pod_it_id`)) ENGINE=InnoDB DEFAULT CHARSET=latin1; CREATE TABLE `reciept` (re_id` int(11) NOT NULL auto_increment, `re_cu_id` int(11) default NULL, `re_date` datetime default NULL, `re_amount` int(11) default NULL, `re_modeofpayment` varchar(50) default NULL, `re_checknumber` varchar(50) default NULL, re_bank` varchar(50) default NULL, PRIMARY KEY (`re_id`), KEY `re_cu_id` (`re_cu_id`)) ENGINE=InnoDB DEFAULT CHARSET=latin1;

CREATE TABLE `stockcount` (

`st_id` int(11) NOT NULL auto_increment, `st_us_id` int(11) default NULL, `st_description` varchar(50) default NULL, `st_date` datetime default NULL, `st_status` varchar(50) default NULL, PRIMARY KEY (`st_id`), KEY `st_us_id` (`st_us_id`)) ENGINE=InnoDB DEFAULT CHARSET=latin1;

CREATE TABLE `stockcount_details` (`std_id` int(11) NOT NULL auto_increment, `std_st_id` int(11) default NULL, `std_it_id` int(11) default NULL, `std_qtity` int(11) default NULL, `std_remainingqtity` int(11) default NULL, PRIMARY KEY (`std_id`), KEY `std_st_id` (`std_st_id`), KEY `std_it_id` (`std_it_id`)) ENGINE=InnoDB DEFAULT CHARSET=latin1;

CREATE TABLE 'supplier' ('su_id' int(11) NOT NULL auto_increment, 'su_name' varchar(50) default NULL, 'su_phone' varchar(50) default NULL, 'su_address' varchar(50) default NULL, 'su_email' varchar(50) default NULL, PRIMARY KEY ('su_id')) ENGINE=InnoDB DEFAULT CHARSET=latin1;

CREATE TABLE 'users' ('us_id' int(11) NOT NULL auto_increment, 'us_code' varchar(50) default NULL, 'us_name' varchar(50) default NULL, 'us_class' varchar(50) default NULL, PRIMARY KEY ('us_id')) ENGINE=InnoDB DEFAULT CHARSET=latin1;

ALTER TABLE `invoice` ADD FOREIGN KEY (`in_cu_id`) REFERENCES `customer` (`cu_id`);

ALTER TABLE `invoicedetail` ADD FOREIGN KEY (`ind_it_id`) REFERENCES `item` (`it_id`), ADD FOREIGN KEY (`ind_in_id`) REFERENCES `invoice` (`in_id`);

ALTER TABLE `item` ADD FOREIGN KEY (`it_ca_id`) REFERENCES `category` (`ca_id`), ADD FOREIGN KEY (`it_lo_id`) REFERENCES `location` (`lo_id`);

ALTER TABLE `movement` ADD FOREIGN KEY (`mo_us_id`) REFERENCES `users` (`us_id`);

ALTER TABLE `movement_details` ADD FOREIGN KEY (`mod_mo_id`) REFERENCES `movement` (`mo_id`), ADD FOREIGN KEY (`mod_it_id`) REFERENCES `item` (`it_id`);

ALTER TABLE `purchaseorder` ADD FOREIGN KEY (`po_su_id`) REFERENCES `supplier` (`su_id`), ADD FOREIGN KEY (`po_us_id`) REFERENCES `users` (`us_id`);

ALTER TABLE `purchaseorder_details` ADD FOREIGN KEY (`pod_po_id`) REFERENCES `purchaseorder` (`po_id`),

ADD FOREIGN KEY (`pod_it_id`) REFERENCES `item` (`it_id`);

ALTER TABLE `reciept` ADD FOREIGN KEY (`re_cu_id`) REFERENCES `customer` (`cu_id`); ALTER TABLE `stockcount` ADD FOREIGN KEY (`st_us_id`) REFERENCES `users` (`us_id`);

ALTER TABLE `stockcount_details`

ADD FOREIGN KEY ('std_st_id`) REFERENCES `stockcount` ('st_id`), ADD FOREIGN KEY ('std_it_id`) REFERENCES `item` (`it_id`);